

www.royalmidwest.com







**40X40 ALVA COFFEE** 

Series Name: **ALVA** 

400X400AVA06 Product Code:

Product Group: Floor (

Description: 40X40 ALVA COFFEE

40X40cm Size:

Shade Variation: V2

Surface: Matt M

Slip Value: Slip Value Is Not Required

Thickness: 8 mm



# **40X40 ALVA CREAM**

Series Name: ALVA

400X400AVA55

Product Code:

Product Group: Floor 

Floor

40X40 ALVA CREAM Description:

40X40cm Size:

Shade Variation: V2

Matt M

Surface: Slip Value: Slip Value Is Not Required

Thickness: 8 mm



# 32X64 ALVA PUZZLE COFFEE DECOR

Series Name:  $\mathsf{ALVA}$ 

320X640AVA00 Product Code:

Product Group: Wall W

32X64 ALVA PUZZLE Description: COFFEE DECOR

32X64cm Size:

Shade Variation: V2

Surface: Glossy

Slip Value: Slip Value Is Not Required

Thickness: 8 mm



## 320X640 ALVA CREAM

Series Name:

Product Code: 320X640AVA55 Product Group: Wall W

Description:

320X640 ALVA CREAM

Size: 32X64cm

Shade Variation: V2

Surface: Glossy 6

Slip Value: Slip Value Is Not Required Thickness:



## **32X64 ALVA BROWN**

Series Name: **ALVA** 

**Product Code:** 320X640AVA06

Product Group: Wall W

32X64 ALVA BROWN Description: 32X64cm

Size: Shade Variation: V2

Surface: Glossy 6

Slip Value: Slip Value Is Not Required



# ARDEN





32X64 ALVA PUZZLE COFFEE DECOR

**ARDEN** Series Name: 320X640ARN19 **Product Code:** Product Group: Wall W

Description: 32X64 ARDEN ANTHRACITE

Size: 32X64cm Shade Variation: V2 Surface: Glossy @

Slip Value: Slip Value Is Not Required

Thickness:



**40X40 ARDEN ANTHRACITE** 

**ARDEN** Series Name:

Product Code: 400X400ARN00

Product Group: 

Description: 40X40 ARDEN ANTHRACITE

9 mm

Size: 40X40cm

Shade Variation: V2

Surface: Matt M Not Exists Slip Value:

Thickness:

**40X40 ARDEN IVORY** 

Series Name: ARDEN

Product Code: 400X400ARN48 Product Group:

Floor 

Floor

Description: 40X40 ARDEN IVORY

Size: 40X40cm

Shade Variation: V2

Surface:

Matt M

Slip Value: **Not Exists** Thickness: 8 mm



## **32X64 ARDEN ANTHRACITE LORA MIX DECOR**

Series Name: **ARDFN** 

Product Code: 320X640ARN00

Product Group: Wall W

Description: 32X64 ARDEN ANTHRACITE

LORA MIX DECOR

Size: 32X64cm Shade Variation: V2

Surface: Glossy 6

Slip Value: Slip Value Is Not Required

Thickness: 8 mm



## **60X120 ARDEN CREAM FULL POLISHED RECTIFIED**

Series Name: **ARDEN** 

600X1200ARN55PAR Product Code: Product Group: Glazed Porcelain @ 60X120 ARDEN CREAM Description:

**FULL POLISHED RECTIFIED** 60X120cm

Shade Variation: V2

Size:

Surface: Full Polished @ Slip Value: Not Exists Thickness: 10 mm



## 32X64 ARDEN IVORY

Series Name: ARDEN

Product Code: 320X640ARN48

**Product Group:** Wall W

Description: 32X64 ARDEN IVORY

Size: 32X64cm Shade Variation: V2

Surface: Glossy @

Slip Value: Slip Value Is Not Required

Thickness: 8 mm



## **60X120 ARDEN ANTHRACITE FULL POLISHED RECTIFIED**

Series Name: **ARDEN** 

600X1200ARN19PAR Product Code: **Product Group:** Glazed Porcelain

Description: 60X120 ARDEN ANTHRACITE **FULL POLISHED RECTIFIED** 

Size: 60X120cm

Shade Variation: V2

Surface: Full Polished @ Slip Value: **Not Exists** Thickness: 10 mm

# HAZAR





## **40X40 HAZAR WHITE**

Series Name: HAZAR 400X400HZR01 Product Code:

Product Group: Floor 

Floor

Description: 40X40 HAZAR WHITE

Size: 40X40cm Shade Variation: V2 Surface: Matt M

Slip Value: Not Exists Thickness: 8 mm



## 32X64 HAZAR GEOMETRIC DECOR

Series Name: HAZAR 320X640HZR00 Product Code: Product Group: Wall W

Description: 32X64 HAZAR GEOMETRIC DECOR

Size: 32X64cm Shade Variation: V2 Surface: Glossy 6

Slip Value: Slip Value Is Not Required

Thickness:



## **32X64 HAZAR WHITE**

HAZAR Series Name: Product Code: 320X640HZR01

Wall W

Product Group:


32X64 HAZAR WHITE Description:

Size: 32X64cm Shade Variation: V2

Surface: Glossy ©

Slip Value: Slip Value Is Not Required

Thickness:



## 32X64 ALVA BROWN

Series Name: HAZAR

Product Code: 320X640HZR10

Wall W Product Group:

32X64 HAZAR RING DECOR Description:


Size: 32X64cm Shade Variation: V2

Surface: Glossy 6

Slip Value: Slip Value Is Not Required

# **TORINO**





# **40X40 TORINO WHITE**

Series Name: **TORINO** 

Product Code: 400X400TNO01

Product Group:

Description: 40X40 TORINO WHITE

40X40cm Size:

Shade Variation: V2

Surface: Matt M Slip Value: **Not Exists** Thickness: 8 mm

Floor 

Floor

400X400TNO03

**Product Code:** Product Group:

Series Name:

Floor 

Floor

**TORINO** 

Description:

**40X40 TORINO GREY** 

Size:

40X40cm

Shade Variation: V2

Matt M

**40X40 TORINO GREY** 

Surface: Slip Value: **Not Exists** Thickness:

8 mm



# **60X60 TORINO WHITE**

Series Name: **TORINO** 

Product Code: 600X600TNO01

Product Group: Floor 

Floor

Description: 60X60 TORINO WHITE

Size: 60X60cm

Shade Variation: V2

Surface: Matt M Slip Value: Not Exists

Thickness: 8 mm



### **60X60 TORINO GREY**

**TORINO** Series Name:

600X600TNO03

Product Code: Product Group:

Floor 

Floor


Description: Size:

60X60 TORINO GREY 60X60cm

Shade Variation: V2

Surface: Matt M

Slip Value: Not Exists Thickness: 8 mm



## 32X64 TORINO ATLAS DECOR

Series Name: **Product Code:** 

TORINO 320X640TNO00

Product Group: Description:

Wall W 32X64 TORINO ATLAS

DECOR

32X64cm

Shade Variation: V2 Matt M Surface:

Slip Value: Slip Value Is Not Required

Thickness: 8 mm



## 32X64 TORINO OCEAN DECOR

Series Name: **Product Code:**  **TORINO** 

320X640TNO11 Wall W

Product Group: Description:

32X64 TORINO OCEAN

**DECOR** 32X64cm

Size: Shade Variation: V2

Matt M Surface:

Slip Value: Slip Value Is Not Required

# TORINO





## **30X60 TORINO WHITE**

Series Name: TORINO

Product Code: 300X600TNO01
Product Group: Glazed Porcelain Description: 30X60 TORINO WHITE

Size: 30X60cm
Shade Variation: V2
Surface: Matt №
Slip Value: Not Exists
Thickness: 8 mm



# **30X60 TORINO GREY**

Series Name: TORINO

Product Code: 300X600TNO03
Product Group: Glazed Porcelain Description: 30X60 TORINO GREY

Size: 30X60cm Shade Variation: V2 Surface: Matt M Slip Value: Not Exists Thickness: 8 mm



## **32X64 TORINO WHITE**

Series Name: TORINO
Product Code: 320X640TNO01
Product Group: Wall

**Description:** 32X64 TORINO WHITE

Size: 32X64cm Shade Variation: V2 Surface: Matt M

Slip Value: Slip Value Is Not Required

Thickness: 8 mm



## **32X64 TORINO GREY**

Series Name: TORINO
Product Code: 320X640TNO03
Product Group: Wall 10


**Description:** 32X64 TORINO GREY

Size: 32X64cm Shade Variation: V2 Surface: Matt M

Slip Value: Slip Value Is Not Required

# **PRATO**





**10X10 PRATO BOLIVIA** ANTHRACITE DOT MOUNTED

Series Name:

100X100PTA29FIL Product Code: Product Group: Glazed Porcelain 10X10 PRATO BOLIVIA Description:

ANTHRACITE DOT MOUNTED

Size: 10X10cm Shade Variation: V2 Matt M Surface:

Slip Value: Slip Value Is Not Required

Thickness: 7,5 mm



## **10X10 PRATO BOLIVIA GREY DOT MOUNTED**

**PRATO** Series Name:

Product Code: Product Group: Description:


100X100PTA13FIL Glazed Porcelain @ 10X10 PRATO BOLIVIA

**GREY DOT MOUNTED** 

Size: 10X10cm Shade Variation: V2 Surface: Matt M

Slip Value: Slip Value Is Not Required

Thickness: 7.5 mm



## **10X10 PRATO BOLIVIA** WHITE DOT MOUNTED

Series Name: **PRATO** 

100X100PTA11FIL Product Code: Product Group: Glazed Porcelain 10X10 PRATO BOLIVIA Description:

WHITE DOT MOUNTED

Size: 10X10cm Shade Variation: V2 Surface: Matt M

Slip Value: Slip Value Is Not Required

Thickness: 7,5 mm



## **10X10 PRATO BOLIVIA BEIGE DOT MOUNTED**

Series Name: Product Code: **Product Group:**  **PRATO** 

100X100PTA12FIL Glazed Porcelain 💿 Description: 10X10 PRATO BOLIVIA

BEIGE DOT MOUNTED 10X10cm

Shade Variation: V2 Matt M Surface:

Slip Value: Slip Value Is Not Required

Thickness: 7.5 mm



#### **80X80 PRATO WHITE**

PRATO Series Name:

**Product Code:** 800X800PTA01 Product Group: Glazed Porcelain 💿 Description: 80X80 PRATO WHITE

Size: 80X80cm Shade Variation: V2 Surface: Matt M Slip Value: R-9 Thickness: 10 mm



#### **80X80 PRATO BEIGE**

10 mm

**PRATO** Series Name:

Product Code: 800X800PTA02 Glazed Porcelain 💿 Product Group:

Description: 80X80 PRATO BEIGE 80X80cm

Size: Shade Variation: V2 Surface: Matt M Slip Value: R-9

Thickness:

# **PRATO**



## **80X80 PRATO GREY**

Series Name: PRATO

Product Code: 800X800PTA03
Product Group: Glazed Porcelain Description: 80X80 PRATO GREY

Size: 80X80cm
Shade Variation: V2
Surface: Matt M
Slip Value: R-9
Thickness: 10 mm



#### **80X80 PRATO ANTHRACITE**

Series Name: PRATO

Product Code: 800X800PTA19
Product Group: Glazed Porcelain
Description: 80X80 PRATO ANTHRACITE

Size: 80X80cm Shade Variation: V2

Surface: Matt Slip Value: R-9 Thickness: 10 mm



# **30X60 PRATO WHITE**

M


Series Name: PRATO

Product Code: 300X600PTA01
Product Group: Glazed Porcelain
Description: 30X60 PRATO WHITE

Size: 30X60cm

Shade Variation: V2 Surface: Matt Slip Value: R-9

Thickness: 10 mm



# **30X60 PRATO BOLIVIA ANTHRACITE**

Series Name: PRATO

Product Code: 300X600PTA19
Product Group: Glazed Porcelain ©
Description: 30X60 PRATO BOLIVIA

ANTHRACITE

Size: 30X60cm
Surface: Matt M



## **15X15 PRATO ANTHRACITE**

Series Name: PRATO

Product Code: 150X150PTA19
Product Group: Wall

**Description:** 15X15 PRATO ANTHRACITE

Size: 15X15cm

Shade Variation: V2
Surface: Glossy G
Slip Value: R-9
Thickness: 7,7 mm



# **30X60 PRATO ANTHRACITE**

Series Name: PRATO

Product Code: 300X600PTA09

Product Group: Glazed Porcelain

**Description:** 30X60 PRATO ANTHRACITE

Size: 30X60cm Surface: Matt



## **30X60 PRATO BOLIVIA GREY**

Series Name: PRATO Product Code: 300X6

Product Code: 300X600PTA13
Product Group: Glazed Porcelain

**Description:** 30X60 PRATO BOLIVIA GREY

**Size:** 30X60cm

Shade Variation: V2
Surface: Matt 
Slip Value: R-9
Thickness: 10 mm



## **30X60 PRATO BOLIVIA BEIGE**

Series Name: PRATO

Product Code: 300X600PTA12
Product Group: Glazed Porcelain

**Description:** 30X60 PRATO BOLIVIA BEIGE

Size: 30X60cm

Shade Variation: V2
Surface: Matt 
Slip Value: R-9
Thickness: 10 mm



## **30X60 PRATO BOLIVIA WHITE**

Series Name: PRATO

**Description:** 30X60 PRATO BOLIVIA WHITE

Size: 30X60cm

Shade Variation: V2
Surface: Matt M
Slip Value: R-9
Thickness: 10 mm

# **PRATO**



### **30X60 PRATO GREY**

Series Name: PRATO

Product Code: 300X600PTA03 Product Group: Glazed Porcelain 30X60 PRATO GREY Description:

30X60cm Size: Shade Variation: V2 Surface: Matt M Slip Value: R-9 Thickness: 10 mm



### **30X60 PRATO BEIGE**

PRATO Series Name:

Product Code: 300X600PTA02 Product Group: Glazed Porcelain **30X60 PRATO BEIGE** Description:

30X60cm Size: Shade Variation: V2 Surface: Matt M Slip Value: R-9 Thickness: 10 mm



### **15X15 PRATO GREY**

Series Name: **PRATO** 150X150PTA03 **Product Code: Product Group:** Wall W

15X15 PRATO GREY Description:

7.7 mm

Size: 15X15cm Shade Variation: V2 Surface: Glossy 6 Slip Value: R-9

Thickness:



## **15X15 PRATO BEIGE**

Series Name: PRATO 150X150PTA02 Product Code:

Product Group: Wall W 15X15 PRATO BEIGE

Description: Size: 15X15cm Shade Variation: V2

Surface: Glossy 6 Slip Value: R-9 Thickness: 7,7 mm




## **15X15 PRATO WHITE**

Series Name: **PRATO** 150X150PTA01 **Product Code:** Product Group: Wall W

Description: 15X15 PRATO WHITE

Size: 15X15cm Shade Variation: V2 Surface: Glossy 6 Slip Value: R-9 Thickness: 7,7 mm



## 10X11,6 PRATO BOLIVIA ANTHRACITE HEXAGON MESH

Series Name: **PRATO** 


100X116PTA29HEX Product Code: Product Group: Glazed Porcelain Description: 10X11,6 PRATO BOLIVIA

ANTHRACITE HEXAGON MESH 10X11,6cm

Shade Variation: V2 Matt M Surface:

Slip Value: Slip Value Is Not Required

Thickness: 7,5 mm



## 10X11,6 PRATO BOLIVIA **GREY HEXAGON MESH**

Series Name: **PRATO** Product Code:

100X116PTA13HEX Glazed Porcelain **Product Group:** 10X11,6 PRATO BOLIVIA Description: GREY HEXAGON MESH

Size: 10X11,6cm Shade Variation: V2

Surface: Matt M

Slip Value: Slip Value Is Not Required

Thickness: 7,5 mm



## 10X11,6 PRATO BOLIVIA **BEIGE HEXAGON MESH**


**PRATO** Series Name:

100X116PTA12HEX **Product Code:** Glazed Porcelain Product Group: 10X11,6 PRATO BOLIVIA Description: BEIGE HEXAGON MESH Size: 10X11,6cm

Shade Variation: V2 Surface: Matt M

Slip Value: Slip Value Is Not Required

Thickness: 7.5 mm



**10X11,6 PRATO BOLIVIA WHITE HEXAGON MESH** 

**PRATO** Series Name:

100X116PTA11HEX Product Code: Glazed Porcelain Product Group: 10X11,6 PRATO BOLIVIA Description: WHITE HEXAGON MESH

Size: 10X11,6cm

Shade Variation: V2 Surface: Matt M

Slip Value: Slip Value Is Not Required

Thickness: 7,5 mm

# URLA





## 25X75 URLA MIX DECOR

Series Name: URLA

250X750URL00 Product Code:

Product Group: Wall W

25X75 URLA MIX DECOR Description:

Size: 25X75cm

Shade Variation: V2

Matt M Surface:

Thickness: 10 mm



# 25X75 URLA BEIGE

Series Name: URLA

250X750URL02 Product Code:

Product Group: Wall W

25X75 URLA BEIGE Description:

Size: 25X75cm

Shade Variation: V2

Surface: Matt M

Slip Value Is Not Required Slip Value:

Thickness: 10 mm



## **25X75 URLA GREY**

URLA Series Name:

250X750URL03 Product Code:

Product Group: Wall W

25X75 URLA GREY Description:

Size: 25X75cm

Shade Variation: V2 Surface: Matt M

Slip Value: Slip Value Is Not Required

Thickness: 10 mm



# **25X75 URLA TAUPE**

Series Name: **URLA** 

**Product Code:** 250X750URL34

Product Group: Wall W

25X75 URLA TAUPE

Size: 25X75cm

Shade Variation: V2

Description:

Surface: Matt M

Slip Value: Slip Value Is Not Required

Thickness: 10 mm



# **25X75 URLA LIGHT GREY**

Series Name: **URLA** 

**Product Code:** 250X750URL47

Product Group: Wall W

25X75 URLA LIGHT GREY Description:

Size: 25X75cm

Shade Variation: V2 Matt M Surface:

Slip Value: Slip Value Is Not Required

Thickness: 10 mm



## 25X75 URLA BONE

Series Name: **URLA** 

Product Code: 250X750URL56

Product Group: Wall W 25X75 URLA BONE Description:

Size: 25X75cm

Shade Variation: V2 Surface: Matt M

Slip Value: Slip Value Is Not Required

Thickness: 10 mm

# URLA



## 33X33 URLA BONE

Series Name:

URI A

Product Code: Product Group:

330X330URL56 Glazed Porcelain

Description:

33X33 URLA BONE 33X33cm

Size: Shade Variation: V2

Surface: Matt M Slip Value: R-10 Thickness: 8 mm



## **33X33 URLA LIGHT GREY**

URLA Series Name:

330X330URL47

**Product Code:** Product Group:

Description:

Glazed Porcelain 33X33 URLA LIGHT GREY

33X33cm Size: Shade Variation: V2

Surface: Matt M Slip Value: R-10 Thickness: 8 mm



## **33X33 URLA TAUPE**

Series Name: URI A

Product Code: Product Group:

330X330URL34 Glazed Porcelain 33X33 URLA TAUPE

Description: 33X33cm Size:

Shade Variation: V2 Surface: Matt M Slip Value: R-10 Thickness: 8 mm



# **80X80 URLA BEIGE**

Series Name: **URLA** 800X800URI 02

Product Code: Product Group: Description:

Glazed Porcelain 💿 80X80 URLA BEIGE 80X80cm

Size: Surface: Matt M Slip Value: Not Exists Thickness: 10 mm



## **60X60 URLA TAUPE**

Series Name:

**URLA** 

Product Code: 600X600URI 34 Glazed Porcelain 💿 Product Group: 60X60 URLA TAUPE Description:

60X60cm Size:

Shade Variation: V2 Matt M Surface Slip Value: Not Exists Thickness: 9 mm



## **60X60 URLA BEIGE**

Series Name: URLA

600X600URL02 Product Code:

Glazed Porcelain @ Product Group: 60X60 URLA BEIGE Description:

60X60cm Size:

Shade Variation: V2 Matt M Surface: Slip Value: Not Exists Thickness: 9 mm



### **60X60 URLA GREY**

Series Name: URI A

Product Code: 600X600URI 03 Product Group: Glazed Porcelain @ Description: 60X60 URLA GREY

60X60cm Shade Variation: V2

Size:

Surface: Matt M Slip Value: Not Exists Thickness: 9 mm



# **60X60 URLA LIGHT GREY**

Series Name: URI A

**Product Code:** 600X600URL47 **Product Group:** Glazed Porcelain @ Description: 60X60 URLA LIGHT GREY

Size: 60X60cm Shade Variation: V2

Matt M Surface: Slip Value: Not Exists Thickness: 9 mm



#### **60X60 URLA BONE**

Series Name: **URLA** 

Product Code: 600X600URL56 **Product Group:** Glazed Porcelain @ Description: 60X60 URLA BONE

9 mm

Size: 60X60cm Shade Variation: V2 Matt M Surface: Slip Value: Not Exists

Thickness:

# **URLA**



#### 33X33 URLA BEIGE

URI A Series Name:

330X330URL02

**Product Code:** Product Group:

Glazed Porcelain 33X33 URLA BEIGE

Description: Size:

33X33cm Shade Variation: V2

Surface: Slip Value: Thickness: Matt M R-10 8 mm



#### **33X33 URLA GREY**

Series Name:

URLA

**Product Code:** Product Group: Description:

330X330URL03 Glazed Porcelain 33X33 URLA GREY

33X33cm

Size:

Shade Variation: V2 Surface: Matt M Slip Value: R-10

Thickness: 8 mm



### **80X80 URLA BONE**

URLA Series Name:

Product Code: 800X800URL56

Product Group: Glazed Porcelain Description: 80X80 URLA BONE

80X80cm Size:

Shade Variation: V2 Surface: Matt M Slip Value: Not Exists Thickness: 10 mm



## **80X80 URLA LIGHT GREY**

Series Name: **URLA** 

Description:

800X800URI 47 Product Code: Glazed Porcelain 💿 Product Group:

80X80 URLA LIGHT GREY

80X80cm Size: Shade Variation: V2

Matt M Surface: Slip Value: Not Exists Thickness: 10 mm



# **80X80 URLA GREY**

Series Name: Product Code:

URLA

Product Group: Description:

800X800URL03 Glazed Porcelain 80X80 URLA GREY

80X80cm Size: Surface: Matt M Slip Value: Not Fxists Thickness: 10 mm



# **80X80 URLA TAUPE**

Series Name: **URLA** 

Product Code:

Product Group: Description:

800X800URL34 Glazed Porcelain 80X80 URLA TAUPE

Size: Surface: Slip Value:

Thickness:

80X80cm Matt M Not Exists

10 mm



# **LAKEWOOD**





## **20X120 LAKEWOOD WALNUT**

Series Name: LAKEWOOD
Product Code: 200X1200LKW28
Product Group: Glazed Porcelain

**Description:** 20X120 LAKEWOOD WALNUT

**Size:** 20X120cm

Shade Variation: V2
Surface: Matt 
Slip Value: R-9
Thickness: 10 mm



## **20X120 LAKEWOOD GREY**

Series Name: LAKEWOOD
Product Code: 200X1200LKW03
Product Group: Glazed Porcelain Description: 20X120 LAKEWOOD GREY

**Size**: 20X120cm

Shade Variation: V2
Surface: Matt 
Slip Value: R-9
Thickness: 10 mm



#### **20X120 LAKEWOOD OAK**

Series Name: LAKEWOOD
Product Code: 200X1200LKW74
Product Group: Glazed Porcelain ©
Description: 20X120 LAKEWOOD OAK

Size: 20X120cm
Shade Variation: V2
Surface: Matt №
Slip Value: R-9
Thickness: 10 mm



### **20X120 LAKEWOOD NATURAL**

Series Name: LAKEWOOD
Product Code: 200X1200LKW79
Product Group: Glazed Porcelain

**Description:** 20X120 LAKEWOOD NATURAL

Size: 20X120cm
Shade Variation: V2
Surface: Matt 
Slip Value: R-9
Thickness: 10 mm

# RAINFOREST





# **20X120 RAINFOREST WHITE**

Series Name: RAINFOREST
Product Code: 200X1200RNF01
Product Group: Glazed Porcelain Description: 20X120 RAINFOREST WHITE
Size: 20X120cm

Shade Variation: V3
Surface: Matt M
Slip Value: R-9
Thickness: 10 mm



# **20X120 RAINFOREST BEIGE**

Series Name: RAINFOREST
Product Code: 200X1200RNF02
Product Group: Glazed Porcelain Description: 20X120 RAINFOREST BEIGE

Size: 20X120cm
Shade Variation: V3
Surface: Matt M
Slip Value: R-9
Thickness: 10 mm



#### **20X120 RAINFOREST MIX**

Series Name: RAINFOREST
Product Code: 200X1200RNF00
Product Group: Glazed Porcelain Description: 20X120 RAINFOREST MIX

Size: 20X120cm
Shade Variation: V3
Surface: Matt 
Slip Value: R-9
Thickness: 10 mm



# **MARINA**





## **15X60 MARINA WALNUT**

Series Name: MARINA
Product Code: 150X600MAR56
Product Group: Glazed Porcelain 
Description: 15X60 MARINA WALNUT

Size: 15X60cm Shade Variation: V3

Surface: Matt M Slip Value: Slip Value Is Not Required

Thickness: 10,5 mm



## **15X60 MARINA LIGHT GREY**

Series Name: MARINA
Product Code: 150X600MAR47
Product Group: Glazed Porcelain 
Description: 15X60 MARINA LIGHT GREY

Size: 15X60 cm Shade Variation: V3 Surface: Matt M Slip Value: Not Exists Thickness: 9 mm



# **ARUBA**





# **20X50 ARUBA PATCHWORK WHITE**

Series Name: **ARUBA** 200X500ARB11 Product Code: Wall W Product Group:

20X50 ARUBA

Description: PATCHWORK WHITE 20X50cm

Shade Variation: V2 Surface: Matt M

Slip Value: Slip Value Is Not Required

Thickness: 8 mm



### **20X50 ARUBA BEIGE**

Series Name: **ARUBA** 

200X500ARB02 Product Code: Product Group: Wall W

Description: 20X50 ARUBA BEIGE

9 mm

20X50cm Size:

Shade Variation: V2 Surface: Matt Slip Value: R-9

Thickness:



# **20X50 ARUBA PATCHWORK BEIGE**

Series Name: **ARUBA** 200X500ARB12 Product Code: Wall W Product Group: Description: 20X50 ARUBA


PATCHWORK BEIGE

20X50cm

Shade Variation: V2 Surface:

Matt M Slip Value Is Not Required Slip Value:

Thickness: 8 mm



## **20X50 ARUBA GREY**

Series Name: ARUBA Product Code:

200X500ARB03

Product Group: Wall W

20X50 ARUBA GREY

Description: 20X50cm Size:

Shade Variation: V2

Surface: Matt M

Slip Value: Slip Value Is Not Required

Thickness:



# **20X50 ARUBA PATCHWORK GREY**

ARUBA Series Name:

Product Code: 200X500ARB13

**Product Group:** Wall W

20X50 ARUBA Description:

PATCHWORK GREY 20X50cm

Size: Shade Variation: V2

Matt M Surface:

Slip Value: Slip Value Is Not Required

Thickness: 8 mm



#### **45X45 ARUBA BEIGE**

ARUBA Series Name:

Product Code: 450X450ARB02 Product Group: Glazed Porcelain

Description: 45X45 ARUBA BEIGE

45X45cm Size: Shade Variation: V2

Surface: Matt M Slip Value: R-9 Thickness: 8 mm

# **ARUBA**



## **45X45 ARUBA WHITE**

Series Name: ARUBA

Product Code: 450X450ARB01
Product Group: Glazed Porcelain Description: 45X45 ARUBA WHITE

Size: 45X45
Shade Variation: V2
Surface: Matt M
Slip Value: R-9
Thickness: 8 mm



### **45X45 ARUBA GREY**

Series Name: ARUBA

Product Code: 450X450ARB03
Product Group: Glazed Porcelain Description: 45X45 ARUBA GREY

Size: 45X45cm
Shade Variation: V2
Surface: Matt №
Slip Value: R-9
Thickness: 8 mm



### **60X60 ARUBA WHITE**

Series Name: ARUBA

Product Code: 600X600ARB01
Product Group: Glazed Porcelain ©
Description: 60X60 ARUBA WHITE

9 mm

Size: 60X60cm Shade Variation: V2 Surface: Matt W Slip Value: R-9

Thickness:



## **60X60 ARUBA WHITE RECTIFIED**

Series Name: ARUBA

Product Code: 600X600ARB01REK
Product Group: Glazed Porcelain 
Description: 60X60 ARUBA WHITE

RECTIFIED

Size: 60X60cm
Shade Variation: V2
Surface: Matt W
Slip Value: None
Thickness: 9 mm



## **60X60 ARUBA BEIGE**

Series Name: ARUBA

Product Code: 600x600ARB02
Product Group: Glazed Porcelain 60x60 ARUBA BEIGE

Size: 60X60cm
Shade Variation: V2
Surface: Matt 
Slip Value: R-9
Thickness: 9 mm



# **60X60 ARUBA BEIGE RECTIFIED**

Series Name: ARUBA

Product Code: 600X600ARB02REK
Product Group: Glazed Porcelain 
■
Description: 60X60 ARUBA BEIGE

RECTIFIED

Size: 60X60cm
Shade Variation: None
Surface: Matt №
Slip Value: R-9
Thickness: 9 mm



#### **60X60 ARUBA GREY**

Series Name: ARUBA

Product Code: 600X600ARB03
Product Group: Glazed Porcelain

Description: 60X60 ARUBA GREY Size: 60X60cm

Shade Variation: V2
Surface: Matt 
Slip Value: R-9
Thickness: 9 mm



#### **60X60 ARUBA GREY RECTIFIED**

Series Name: ARUBA

Product Code: 600X600ARB03REK
Product Group: Glazed Porcelain 
■ 60X60 ARUBA GREY

RECTIFIED

Size: 60X60cm
Shade Variation: None
Surface: Matt №
Slip Value: R-9
Thickness: 9 mm







## **10X30 PLAIN MAT BEIGE**

Series Name: **PLAIN** 

100X300BEY12 Product Code:

Product Group: Wall W

10X30 PLAIN MAT BEIGE Description:

10X30cm Size:

Shade Variation: V1

Matt M Surface:

Slip Value: Slip Value Is Not Required

Thickness: 8 mm



# **10X30 PLAIN MAT GREY**

Series Name: **PLAIN** 

100X300BEY13 Product Code:

Product Group: Wall W

10X30 PLAIN MAT GREY Description:

Size: 10X30cm

Shade Variation: V1

Matt M Surface:

Slip Value: Slip Value Is Not Required

Thickness: 8 mm



## **10X30 PLAIN MAT IVORY**

Series Name: **PLAIN** 

100X300BEY48 Product Code:

Product Group: Wall W

10X30 PLAIN MAT IVORY Description:

10X30cm Size:

Shade Variation: V1

Matt M Surface: Slip Value Is Not Required

Slip Value: Thickness: 8 mm



# **10X30 PLAIN MATT WHITE**

Series Name: **PLAIN** Product Code:

Description:

100X300BEY69

Product Group: Wall W

10X30 PLAIN MATT WHITE 10X30cm

Size: Shade Variation: V1

Matt M Surface:

Slip Value: Slip Value Is Not Required

Thickness: 8 mm



#### **10X30 PLAIN GLOSSY GREY**

Series Name: **PLAIN** 

200X500ARB13 Product Code:

**Product Group:** Wall W

Description: 10X30 PLAIN GLOSSY GREY

Size: 10X30cm

Shade Variation: V1

Surface: Glossy 6

Slip Value: Slip Value Is Not Required

Thickness: 8 mm



#### **10X30 PLAIN GLOSSY BLACK**

Series Name:

**PLAIN** 

100X300PSI93 Product Code:

Wall W

Product Group: 10X30 PLAIN GLOSSY BLACK

Description: Size: 10X30cm

Shade Variation: V1

Surface: Glossy 6

Slip Value: Slip Value Is Not Required



#### **10X30 PLAIN GLOSSY LIGHT GREY**

Series Name: **PLAIN** 

100X300BEY47 **Product Code:** Product Group: Wall W

Description: 10X30 PLAIN

**GLOSSY LIGHT GREY** 

Size: 10X30cm Shade Variation: V1

Surface: Glossy 6

Slip Value: Slip Value Is Not Required

Thickness: 8 mm



#### **10X30 PLAIN GLOSSY WHITE**

Series Name: **PLAIN** 

**Product Code:** 100X300BEY01

Wall W Product Group:

Description: 10X30 PLAIN GLOSSY WHITE

Size: 10X30cm

Shade Variation: V1

Surface: Glossy 6

Slip Value: Slip Value Is Not Required

Thickness:



#### **30X60 PLAIN GLOSSY WHITE**

Series Name: **PLAIN** 

300X600BEY01 Product Code:

Wall W Product Group:

Description: 30X60 PLAIN GLOSSY WHITE

Size: 30X60cm

Shade Variation: V1

Surface: Glossy 6

Slip Value: Slip Value Is Not Required

Thickness:



### **30X60 GLOSSY WHITE RECTIFIED**

Series Name: PI AIN

Product Code: 300X600BEY01REK

**Product Group:** Wall W

Description: 30X60 GLOSSY

WHITE RECTIFIED

30X60cm Shade Variation: V1

Size:

Surface: Glossy @

Slip Value: Slip Value Is Not Required

Thickness:



### **20X50 MATTE WHITE**

Series Name: **PLAIN** 

Product Code: 200X500BEY69

Wall W Product Group:

Description: 20X50 MATTE WHITE 20X50

Size:

Shade Variation: V1

Surface: Matt M

Slip Value: Slip Value Is Not Required Thickness:

Size: 20X50 Shade Variation: V1

Series Name:

Description:

Product Code:

Product Group:

Surface: Glossy @

Slip Value: Slip Value Is Not Required

**20X50 GLOSSY WHITE** 

PI AIN

Wall W

200X500BEY01

20X50 GLOSSY WHITE

Thickness: 8 mm



#### 7,5X15 PLAIN GLOSSY WHITE

Series Name: **PLAIN** 

100X300PSI93 Product Code:

Product Group: Wall W

7,5X15 PLAIN GLOSSY WHITE Description:

Size: 7,5X15cm

Shade Variation: V1 Surface:

Glossy @ Slip Value: Slip Value Is Not Required

Thickness: 8 mm



#### 7,5X15 PLAIN GLOSSY GREY

Series Name:

**PLAIN** 

075X150BEY03 Product Code:

**Product Group:** Wall W

7,5X15 PLAIN GLOSSY GREY Description:

Size: 7,5X15cm

Shade Variation: V1

Surface: Glossy 6

Slip Value: Slip Value Is Not Required

Thickness: 6 mm



#### 7,5X30 MAT ALOE GREEN

Series Name: PLAIN

Product Code: 075X300BEY15

**Product Group:** Wall W

Description: 7,5X30 MAT ALOE GREEN

7.5X30cm Size:

Shade Variation: V1 Surface:

Matt M

Slip Value: Slip Value Is Not Required



### 7,5X30 MATICE BLUE

Series Name: **PLAIN** 

Product Code: 075X300BEY09

Product Group: Wall W

Description: 7,5X30 MAT ICE BLUE

7,5X30cm Size:

Shade Variation: V1

Matt M Surface:

Slip Value Is Not Required Slip Value:

Thickness:



#### 7.5X30 SAND BEIGE

**PLAIN** Series Name:


Product Code: 075X300BEY61

Product Group: Wall W

Description: 7,5X30 SAND BEIGE

7,5X30cm Size: Surface: Glossy 6 Thickness:

8 mm



#### 7.5X30 PARLAK SAND GREY

Series Name: **PLAIN** 

075X300BEY63 Product Code:

Product Group: Wall W

Description: 7,5X30 PARLAK SAND GREY

Size: 7.5X30cm

Shade Variation: V1

Surface: Glossy 6

Slip Value: Slip Value Is Not Required

Thickness:



### 7,5X30 PLAIN MATT WHITE

Series Name: PI AIN

Product Code: 075X300BEY69

Wall W Product Group:

Description: 7,5X30 PLAIN MATT WHITE

Size: 7.5X30cm Shade Variation: V1

Surface: Matt M

Slip Value: Slip Value Is Not Required

Thickness:



### 7,5X30 PLAIN GLOSSY WHITE

Series Name: **PLAIN** 

Product Code: 075X300BEY01

Wall W Product Group:

Description: 7,5X30 PLAIN GLOSSY WHITE

Size: 7.5X30cm Shade Variation: V1

Surface: Glossy 6

Slip Value: Slip Value Is Not Required Thickness:



### 7,5X30 PLAIN GLOSSY GREY

Series Name: **PLAIN** 

Product Code: 075X300BEY03

Wall W Product Group:

Description: 7,5X30 PLAIN GLOSSY GREY

Size: 7.5X30cm Shade Variation: V1 Surface: Glossy 6

Slip Value: Slip Value Is Not Required

Thickness:



#### 7,5X30 PLAIN MATT BLACK

Series Name:

**PLAIN** 

Product Code: 075X300BEY83

**Product Group:** Wall W

Description: 7,5X30 PLAIN MATT BLACK

7.5X30cm Size:

Shade Variation: V1 Surface:

Matt M

Slip Value: Slip Value Is Not Required

Thickness: 8 mm



#### 7,5X30 PLAIN GLOSSY BLACK

Series Name: **PLAIN** 

Product Code: 075X300BEY93

**Product Group:** Wall W

Description: 7,5X30 PLAIN GLOSSY BLACK

Size: 7.5X30cm

Shade Variation: V1

Surface: Glossy 6

Slip Value: Slip Value Is Not Required

Thickness: 8 mm



#### **10X33 PLAIN MATT WHITE**

Series Name: **PLAIN** 

Product Code: 100X330PAS01

Product Group: Wall W

Description: 10X33 PLAIN MATT WHITE

Size: 10X33cm Shade Variation: V1

Surface: Matt M

Slip Value: Slip Value Is Not Required



#### **10X33 PLAIN MATT GREY**

Series Name: PLAIN

Product Code: 100X330PAS03

Product Group: Wall

**Description:** 10X33 PLAIN MATT GREY

Size: 10X33cm

Shade Variation: V1

Surface: Matt M

Slip Value: Slip Value Is Not Required

Thickness: 8 mm



### **10X33 PLAIN MATT IVORY**

Series Name: PLAIN

Product Code: 100X330PAS48

Product Group: Wall W

**Description:** 10X33 PLAIN MATT IVORY

Size: 10X33cm

Shade Variation: V1
Surface: Matt

Slip Value: Slip Value Is Not Required

Thickness: 8 mr



#### **10X33 PLAIN MATT BLACK**

Series Name: PLAIN

Product Code: 100X330PAS93

Product Group: Wall W

**Description:** 10X33 PLAIN MATT BLACK

**Size:** 10X33cm

Shade Variation: V1

Surface: Matt M

Slip Value: Slip Value Is Not Required

Thickness: 8 mm



### **10X40 PLAIN GLOSSY WHITE**

Series Name: PLAIN

Product Code: 100X400BEY01

Product Group: Wall W

**Description:** 10X40 PLAIN GLOSSY WHITE

**Size**: 10X40cm

Shade Variation: V1

Surface: Glossy 6

Slip Value: Slip Value Is Not Required

Thickness: 9 mn



### **10X40 PLAIN GLOSSY GREY**

Series Name: PLAIN

Product Code: 100X400BEY03

Product Group: Wall W

**Description:** 10X40 PLAIN GLOSSY GREY

Size: 10X40cm

Shade Variation: V1

Surface: Glossy 6

Slip Value: Slip Value Is Not Required
Thickness: 9 mm








# **METRO**





#### **10X30 METRO WHITE**

Series Name: **METRO** 

Product Code: 100X300MET01

Wall W Product Group:

Description: 10X30 METRO WHITE

Size: 10X30cm

Shade Variation: V1

Surface: Glossy 6

Slip Value Is Not Required Slip Value:

Thickness: 8 mm



### **10X30 METRO LIGHT GREY**

Series Name: **METRO** 

Product Code: 100X300MET47

Wall W Product Group:

Description: 10X30 METRO LIGHT GREY

Size:

10X30cm

Shade Variation: V1

Surface: Glossy 6

Slip Value: Slip Value Is Not Required

Thickness:



#### 10X30 METRO BLACK

Series Name: METRO

Product Code: 100X300MET93

Wall W Product Group:

Description: 10X30 METRO BLACK

Size: 10X30cm

Shade Variation: V1

Surface: Glossy 6

Slip Value: Slip Value Is Not Required

Thickness: 8 mm



#### **10X20 METRO WHITE**

Series Name: **METRO** 

Product Code: 100X200MET01

Product Group: Wall W

Description: 10X20 METRO WHITE

8 mm

10X20cm Size:

Shade Variation: V1

Thickness:

Surface: Glossy @

Slip Value: Slip Value Is Not Required



#### **10X20 METRO GREY**

Series Name: METRO

Product Code: 100X200MET03

Product Group: Wall W

Description: 10X20 METRO GREY

10X20cm Size:

Shade Variation: V1Surface:

Glossy @ Slip Value: Slip Value Is Not Required

Thickness: 8 mm



# 100X200 METRO MID GREY

Series Name: **METRO** 

Product Code: 100X200MET57

**Product Group:** Wall W

Description: 100X200 METRO MID GREY

Size: 10X20cm Thickness: 8 mm

# **METRO**



#### 10X20 METRO DARK GREY

Series Name: METRO

Product Code: 100X200MET50

Product Group: Wall W

**Description:** 10X20 METRO DARK GREY

Size: 10X20cm Shade Variation: V1

Surface: Glossy 6

Slip Value: Slip Value Is Not Required

Thickness: 8 mm



#### 10X20 METRO CREAM

Series Name: METRO

Product Code: 100X200MET55

Product Group: Wall

**Description:** 10X20 METRO GREY

Size: 10X20cm Shade Variation: V1

Surface: Glossy 6

Slip Value: Slip Value Is Not Required

Thickness: 8 mm



#### **10X20 METRO BONE**

Series Name: METRO

Product Code: 100X200MET56

Product Group: Wall

**Description:** 10X20 METRO BONE

Size: 10X20cm

Shade Variation: V1

Surface: Glossy 6

Slip Value: Slip Value Is Not Required

Thickness: 8 mm



## **10X20 METRO GREEN**

Series Name: METRO

Product Code: 100X200MET05

Product Group: Wall W

**Description:** 10X20 METRO GREEN

Size: 10X20cm

Surface: Glossy 6

Slip Value: Slip Value Is Not Required

Thickness: 8 mm



#### **10X20 METRO DARK GREEN**

Series Name: METRO

Product Code: 100X200MET78

Product Group: Wall W

**Description:** 10X20 METRO DARK GREEN

Size: 10X20cm

Shade Variation: V1

Surface: Glossy Slip Value: Slip Value Is Not Required

Thickness: 8 mm



## **10X20 METRO PINK**

Series Name: METRO

Product Code: 100X200MET83

Product Group: Wall 00

**Description:** 10X20 METRO PINK

Size: 10X20cm Shade Variation: V1

Surface: Glossy 6

Slip Value: Slip Value Is Not Required

Thickness: 8 mm



#### 100X200 METRO ROSE PINK

Series Name: METRO

Product Code: 100X200MET72

Product Group: Wall WDescription: 100X2C

100X200 METRO ROSE PINK

Size: 10X20cm Shade Variation: V1

Surface: Glossy 6

Slip Value: Slip Value Is Not Required

Thickness: 8 mm



#### **10X20 METRO RED**

Series Name: METRO

Product Code: 100X200MET14

Product Group: Wall


**Description:** 10X20 METRO RED

Size: 10X20cm

Shade Variation: V1 Surface: Glo

Surface: Glossy 6
Slip Value: Slip Value Is Not Required

Thickness: 8 mm



## 100X200 METRO DOVE

Series Name: METRO

Product Code: 100X200MET60

Product Group: Wall W

**Description:** 100X200 METRO DOVE

Size: 10X20cm Shade Variation: V1

Surface: Glossy 6

Slip Value: Slip Value Is Not Required

# **METRO**



#### **10X20 METRO MINT**

**METRO** Series Name:

Product Code: 100X200MET15

Wall W Product Group:

Description: 10X20 METRO MINT

10X20cm Size:

Shade Variation: V1

Surface: Glossy 6

Slip Value: Slip Value Is Not Required

Thickness:



### **10X20 METRO DEEP BLUE**

**METRO** Series Name:

Product Code: 100X200MET24

Product Group: Wall W

Description: 10X20 METRO DEEP BLUE

Size: 10X20cm Shade Variation: V1

Surface: Glossy @

Slip Value: Slip Value Is Not Required

Thickness:



#### 10X20 METRO NAVY

Series Name: **METRO** 

Product Code: 100X200MET35

Product Group: Wall W

Description: 10X20 METRO NAVY

Size: 10X20cm

Shade Variation: V1

Surface: Glossy @

Slip Value: Slip Value Is Not Required

Thickness:



## 10X20 METRO BLACK

Series Name: **MFTRO** 

Product Code: 100X200MET93

Product Group: Wall W

Description: 10X20 METRO BLACK

Size: 10X20cm

Shade Variation: V1 Surface:

Glossy 6 Slip Value: Slip Value Is Not Required

Series Name: **MFTRO** 

Product Code: 075X150MET01

Product Group: Wall W

Description: 7,5X15 METRO WHITE

7,5X15 METRO WHITE

Size: 7,5X15cm

Shade Variation: V1

Surface: Glossy 6

Slip Value: Slip Value Is Not Required

6 mm



## 7,5X15 METRO GREY

Series Name: **MFTRO** 

Product Code: 075X150MET03

Product Group: Wall W

Description: 7,5X15 METRO GREY


Size: 7,5X15cm

Shade Variation: V1

Surface: Glossy 6

Slip Value: Slip Value Is Not Required







# **ALPI**





## **60X120 ALPI WHITE FULL POLISH RECTIFIED**

Series Name: ALPI

Product Code: 600X1200API01PAR Product Group: PRODUCT GROUP Description: 60X120 ALPI WHITE FULL POLISH RECTIFIED

Size: 60X120cm

Shade Variation: V2

Surface: Glossy 6 Slip Value: Not Exists Thickness: 10 mm



# 32X32 ALPI WHITE FULL POLISH LEAF MOSAIC

ALPI Series Name:

320X320APIO1LEA Product Code: Product Group: Glazed Porcelain 💿 Description: 32X32 ALPI WHITE FULL POLISH LEAF MOSAIC

15X60 cm

Size: Shade Variation: Mosaic Surface: Glossy 6

Slip Value: Slip Value Is Not Required

Thickness: 11 mm



# **ASPEN**





# **60X60 ASPEN ANTHRACITE**

**ASPEN** Series Name:

600X600ASP19 Product Code: Product Group: Glazed Porcelain

Description: 60X60 ASPEN ANTHRACITE

60X60cm

Size: Shade Variation: V2 Surface: Matt M Slip Value: R-9 Thickness: 10 mm



# **60X60 ASPEN GREY**

Series Name: **ASPEN** 

Product Code: 600X600ASP03 Product Group: Glazed Porcelain Description: 60X60 ASPEN GREY

60X60cm Size:

Shade Variation: V2 Surface: Matt M Slip Value: R-9 Thickness: 9 mm



# **60X60 ASPEN WHITE**

Series Name: **ASPEN** 

Product Code: 600X600ASP01 Product Group: Glazed Porcelain Description: 60X60 ASPEN WHITE

Size:

60X60cm Shade Variation: V2 Surface: Matt M Slip Value: R-9 Thickness: 9 mm



## **30X60 ASPEN ANTHRACITE**

Series Name:

Product Code: 300X600ASP19 Glazed Porcelain Product Group: **30X60 ASPEN ANTHRACITE** Description:

Size: 30X60cm

Shade Variation: V2 Surface: Matt M Slip Value: R-9 Thickness: 10 mm



## **30X60 ASPEN GREY**

Series Name: **ASPEN** 

Product Code: 300X600ASP03 Product Group: Glazed Porcelain 30X60 ASPEN GREY Description:

Size: 30X60cm Shade Variation: V2

Surface: Matt M R-9 Slip Value: Thickness: 10 mm



## **30X60 ASPEN WHITE**

Series Name:

Product Code: 300X600ASP01 Product Group: Glazed Porcelain **30X60 ASPEN WHITE** Description:

Size: 30X60cm

Shade Variation: V2 Surface: Matt M Slip Value: R-9 Thickness: 9 mm

# CLASSICO





# 33X33 CLASSICO IVORY

Series Name: **CLASSICO** Product Code: 330X330CLS48 Glazed Porcelain 💿 Product Group: 33X33 CLASSICO IVORY Description: 33X33cm Size:

Shade Variation: V2 Matt M Surface: Slip Value: Not Exists Thickness: 8 mm



## 33X33 CLASSICO LIGHT GREY

Series Name: **CLASSICO** 330X330URL47 Product Code: Product Group: Glazed Porcelain 33X33 CLASSICO Description:

LIGHT GREY Size: 33X33cm Shade Variation: V2 Surface: Matt M Slip Value: Not Exists Thickness: 8 mm



# **33X33 CLASSICO BEIGE**

Series Name: **CLASSICO** Product Code: 330X330CLS02 Product Group: Glazed Porcelain @ 33X33 CLASSICO BEIGE Description:

Size: 33X33cm Shade Variation: V2 Matt M Surface: Slip Value: Not Exists Thickness: 8 mm



### **30X30 CLASSICO IVORY BARET MOSAIC**

CLASSICO Series Name: Product Code: Product Group: Description:

300X300CLS48BRT Glazed Porcelain 30X30 CLASSICO **IVORY BARET MOSAIC** 

Size: 30X30cm Surface: Matt M

Slip Value: Slip Value Is Not Required



## **30X30 CLASSICO** LIGHT GREY BARET MOSAIC

Series Name: CLASSICO **Product Code:** 300X300CLS47BRT **Product Group:** Glazed Porcelain 🐵 Description:

30X30 CLASSICO LIGHT **GREY BARET MOSAIC** 

Size: 30X30cm Shade Variation: V2

Surface: Matt M Slip Value Is Not Required Slip Value:



## 33X33 CLASSICO LIGHT GREY MOSAIC

CLASSICO Series Name:

Product Code: 330X330CLS47MOS Product Group: Glazed Porcelain Description: 33X33 CLASSICO

LIGHT GREY MOSAIC 33X33cm

Size: Shade Variation: V2 Surface: Matt M

Slip Value: Slip Value Is Not Required

# **CLASSICO**



## 33X33 CLASSICO IVORY MOSAIC (2,5X5)

Series Name: CLASSICO

Product Code: 330X330CLS48MO2
Product Group: Glazed Porcelain 
■
Description: 33X33 CLASSICO

IVORY MOSAIC (2,5X5)

Size: 33X33cm Shade Variation: V2

Surface: Matt ₪
Slip Value: Slip Value Is Not Required

Thickness: 8 mm



#### **45X45 CLASSICO LIGHT GREY**

Series Name: CLASSICO
Product Code: 450X450CLS47
Product Group: Glazed Porcelain

**Description:** 45X45 CLASSICO LIGHT GREY

Size: 45X45cn Shade Variation: V2

Surface: Matt № Not Exists
Thickness: 8 mm



#### **30X60 CLASSICO LIGHT GREY**

Series Name: CLASSICO
Product Code: 300X600CLS47
Product Group: Glazed Porcelain

**Description:** 30X60 CLASSICO LIGHT GREY

Size: 30X60cm

Shade Variation: V2
Surface: Matt M
Slip Value: Not Exists
Thickness: 9 mm



## **30X60 CLASSICO BEIGE**

Series Name: CLASSICO
Product Code: 300X600CLS02
Product Group: Glazed Porcelain Description: 30X60 CLASSICO BEIGE

Size: 30X60cm
Shade Variation: V2
Surface: Matt W
Slip Value: None
Thickness: 9 mm



# **30X60 CLASSICO IVORY**

Series Name: CLASSICO
Product Code: 300X600CLS48
Product Group: Glazed Porcelain Description: 30X60 CLASSICO IVORY

Size: 30X60cm Shade Variation: V2

Surface: Matt № Not Exists
Thickness: 9 mm



# **30X60 CLASSICO GREY**

Series Name: CLASSICO
Product Code: 300X600CLS03
Product Group: Glazed Porcelain 
Description: 30X60 CLASSICO GREY

Size: 30X60cm Shade Variation: V2

Surface: Matt M Slip Value: Not Exists Thickness: 9 mm



### **60X60 CLASSICO BEIGE**

Series Name: CLASSICO
Product Code: 600X600CLS02
Product Group: Glazed Porcelain 600X60 CLASSICO BEIGE

Size:60X60cmShade Variation:V2Surface:MattSlip Value:Not ExistsThickness:9 mm



# **FRESCO**





## 33X33 FRESCO FLOWER BLACK BLUE

Series Name: Product Code: Product Group: Description: FRESCO 330X330FRCOO

Glazed Porcelain 
33X33 FRESCO FLOWER

BLACK BLUE 33X33cm

Size: 33X33cn Shade Variation: V2 Surface: Matt M

Slip Value: R-10 Thickness: 8 mm



## 33X33 FRESCO FLOWERS BLACK

Series Name: FRESCO Product Code: 330X330

Product Code: 330X330FRC93
Product Group: Glazed Porcelain 
■
Description: 33X33 FRESCO FLOWERS

BLACK

Size: 33X33cm Shade Variation: V2 Surface: Matt M Slip Value: R-11 Thickness: 8 mm



## 33X33 FRESCO FLOWERS AQUA

Series Name: FRESCO
Product Code: 330X330FRC04
Product Group: Glazed Porcelain 
Description: 33X33 FRESCO
FLOWERS AQUA

Size: 33X33cm
Shade Variation: V2
Surface: Matt 
Slip Value: R-10
Thickness: 8 mm



# **OMAMI**






## **33X33 OMAMI ARABESQUE**

Series Name: OMAMI
Product Code: 330X3300MM93

Product Group: Glazed Porcelain 
Description: 33X33 OMAMI ARABESQUE

Size: 33X33cm

Shade Variation: V2
Surface: Matt 
Slip Value: R-10
Thickness: 8 mm



## **33X33 OMAMI GEOMETRIC**

Series Name: OMAMI

Product Code: 330X3300MM03
Product Group: Glazed Porcelain Description: 33X33 OMAMI GEOMETRIC

Size: 33X33cm

Shade Variation: V2

Surface: Matt Matt Slip Value: R-10
Thickness: 8 mm



# 33X33 OMAMI FLOWER

Series Name: OMAMI

Product Code: 330X330OMM83
Product Group: Glazed Porcelain 
Description: 33X33 OMAMI FLOWER

Size: 33X33cm

Shade Variation: V2



# **VEGAS**





## 15X60 VEGAS OAK

Series Name: VEGAS
Product Code: 150X600VGS74
Product Group: Floor

**Description:** 15X60 VEGAS OAK

Size: 15X60cm
Shade Variation: V2
Surface: Matt 
Slip Value: R-10
Thickness: 8 mm



## **15X60 VEGAS GREY**

Series Name: VEGAS
Product Code: 150X600VGS03
Product Group: Floor

Description: 15X60 VEGAS GREY

Size: 15X60cm Shade Variation: V2 Surface: Matt M Slip Value: R-10 Thickness: 8 mm



**15X60 VEGAS NATURAL** 

Series Name: VEGAS
Product Code: 150X600VGS79
Product Group: Floor

**Description:** 20X120 LAKEWOOD OAK

Size: 15X60cm
Shade Variation: V2
Surface: Matt №
Slip Value: R-10
Thickness: 8 mm



**15X60 VEGAS WHITE** 

Series Name: VEGAS
Product Code: 150X600VGS01
Product Group: Floor 

| Series Name: VEGAS | 150X600VGS01 | 150X

**Description:** 15X60 VEGAS WHITE

Size: 15X60cm
Shade Variation: V2
Surface: Matt №
Slip Value: R-10
Thickness: 8 mm

# **TIBET STONE**





# **60X60 TIBET STONE BONE**

Series Name: TIBET STONE

Product Code: 600X600TBT56

Product Group: Glazed Porcelain 
Description: 60X60 TIBET STONE BONE

Size: 60X60cm
Shade Variation: V2
Surface: Matt W
Slip Value: Not Exists
Thickness: 9 mm



# **60X60 TIBET STONE BEIGE**

Series Name: TIBET STONE

Product Code: 600X600TBT02

Product Group: Glazed Porcelain Description: 60X60 TIBET STONE BEIGE

Size: 60X60cm
Shade Variation: V2
Surface: Matt W
Slip Value: Not Exists
Thickness: 9 mm



### **60X60 TIBET STONE LIGHT GREY**

Series Name: TIBET STONE
Product Code: 600X600TBT47
Product Group: Glazed Porcelain

**Description:** 60X60 TIBET STONE LIGHT GREY

Size: 60X60cm
Shade Variation: V2
Surface: Matt 
Slip Value: Not Exists
Thickness: 9 mm



### **20X120 LAKEWOOD NATURAL**

Series Name: TIBET STONE
Product Code: 600X600TBT03
Product Group: Glazed Porcelain 500X60 TIBET STONE GREY

Size: 60X60cm
Shade Variation: V2
Surface: Matt W
Slip Value: Not Exists
Thickness: 9 mm

# **TIBET STONE**



### **60X60 TIBET STONE ANTHRACITE**

TIBET STONE Series Name: Product Code: 600x600TBT19 Product Group: Glazed Porcelain @

Description: 60X60 TIBET STONE ANTHRACITE

60X60cm Size:

Shade Variation: V2 Surface: Matt M Slip Value: Not Exists Thickness: 9 mm



## **80X80 TIBET STONE BONE**

TIBET STONE Series Name: **Product Code:** 800X800TBT56 Product Group: Glazed Porcelain Description: 80X80 TIBET STONE BONE

80X80cm Size:

Shade Variation: V2 Surface: Matt M Slip Value: Not Exists Thickness: 10 mm



### **80X80 TIBET STONE BEIGE**

TIBET STONE Series Name: **Product Code:** 800X800TBT02 Product Group: Glazed Porcelain Description: 80X80 TIBET STONE BEIGE

80X80cm Size:

Shade Variation: V2 Surface: Matt M Slip Value: Not Exists Thickness: 10 mm



## **80X80 TIBET STONE GREY**

Series Name: TIBET STONE Product Code: 800X800TBT03 Product Group: Glazed Porcelain 💿 Description: 80X80 TIBET STONE GREY

80X80cm Size.

Shade Variation: V2 Surface: Matt M Slip Value: Not Exists Thickness: 10 mm



# **80X80 TIBET STONE ANTHRACITE**

Series Name: TIBET STONE Product Code: 800X800TBT19 Product Group: Glazed Porcelain 💿

Description: 80X80 TIBET STONE ANTHRACITE

Size. 80X80cm

Shade Variation: V2

Matt M Surface: Slip Value: Not Exists Thickness: 10 mm



# SAVANNAH





# **20X120 SAVANNAH WHITE**

Series Name: SAVANNAH

Product Code: 200X1200SVH01

Product Group: Glazed Porcelain Description: 20X120 SAVANNAH WHITE

Size: 20X120cm Shade Variation: V2

Surface: Matt M Slip Value: R-9 Thickness: 10 mm



## **20X120 SAVANNAH SAND BEIGE**

Series Name: SAVANNAH
Product Code: 200X1200SVH02
Product Group: Glazed Porcelain

**Description:** 20X120 SAVANNAH SAND BEIGE

Size: 20X120cm

Shade Variation: V2
Surface: Matt W
Slip Value: R-9
Thickness: 10 mm



#### **20X120 SAVANNAH GREY**

Series Name: SAVANNAH
Product Code: 200X1200SVH03
Product Group: Glazed Porcelain Description: 20X120 SAVANNAH GREY
Size: 20X120cmcm

Shade Variation: V2
Surface: Matt 
Slip Value: R-9
Thickness: 10 mm



#### **20X120 SAVANNAH BROWN**

Series Name: SAVANNAH
Product Code: 200X1200SVH06
Product Group: Glazed Porcelain Description: 20X120 SAVANNAH BROWN

Size: 20X120cm
Shade Variation: V2
Surface: Matt №
Slip Value: R-9
Thickness: 10 mm

# SAVANNAH



### **15X90 SAVANNAH WHITE**

Series Name: SAVANNAH
Product Code: 150X900SVH01
Product Group: Glazed Porcelain ©
Description: 15X90 SAVANNAH WHITE

Size: 15X90cm
Shade Variation: V2
Surface: Matt 
Slip Value: R-9
Thickness: 9 mm



### **15X90 SAVANNAH SAND BEIGE**

Series Name: SAVANNAH
Product Code: 150X900SVH02
Product Group: Glazed Porcelain

**Description:** 15X90 SAVANNAH SAND BEIGE

Size: 15X90cm Shade Variation: V2 Surface: Matt W Slip Value: R-9 Thickness: 9 mm



### **15X90 SAVANNAH GREY**

Series Name: SAVANNAH
Product Code: 150X900SVH03
Product Group: Glazed Porcelain Description: 15X90 SAVANNAH GREY

Size: 15X90cm
Shade Variation: V2
Surface: Matt 
Slip Value: R-9
Thickness: 9 mm



## **15X90 SAVANNAH BROWN**

Series Name: SAVANNAH

Product Code: 150X900SVH06

Product Group: Glazed Porcelain Description: 15X90 SAVANNAH BROWN

Size: 15X90cm Shade Variation: V2 Surface: Matt M Slip Value: R-9 Thickness: 9 mm



## **15X90 SAVANNAH WENGE**

Series Name: SAVANNAH
Product Code: 150X900SVH56
Product Group: Glazed Porcelain 5X90 SAVANNAH WENGE
Size: 15X90cm

Shade Variation: V2
Surface: Matt 
Slip Value: R-9
Thickness: 9 mm



# SANTIAGO





## 33X99 SANTIAGO IVORY RECTIFIED

Series Name: SANTIAGO

**Product Code:** 330X990SNG58REK

Product Group: Wall W

**Description:** 33X99 SANTIAGO IVORY RECTIFIED

**Size**: 33X99cm

Shade Variation: V2

Surface: Glossy (a) Not Exists
Thickness: 9 mm



## 33X99 SANTIAGO GREY RECTIFIED

Series Name: SANTIAGO

Product Code: 330X990SNG13REK

Product Group: Wall W

**Description:** 33X99 SANTIAGO GREY RECTIFIED

Size: 33X99cm

Shade Variation: V2

Surface: Glossy (a) Not Exists
Thickness: 9 mm



## 33X99 SANTIAGO MOOD MIX DECOR RECTIFIED

Series Name: SANTIAGO

**Product Code:** 330X990SNG00REK

Product Group: Wall 00

**Description:** 33X99 SANTIAGO MOOD MIX

DECOR RECTIFIED

Size: 33X99cm Shade Variation: V2

Surface: Glossy (a) Not Exists
Thickness: 9 mm



## **30X60 SANTIAGO GREY**

Series Name: SANTIAGO SANTIAGO 300X600SNG03

Product Group: Wall W

**Description:** 30X60 SANTIAGO GREY

**Size:** 30X60cm

Shade Variation: V2

Surface: Glossy 6

Slip Value: Slip Value Is Not Required

Thickness: 9 mm

### SANTIAGO



#### **60X60 SANTIAGO IVORY FULL POLISH RECTIFIED**

Series Name: SANTIAGO

Product Code: 600X600SNG48PAR
Product Group: Glazed Porcelain

**Description:** 60X60 SANTIAGO IVORY FULL

POLISH RECTIFIED

Size: 60X60cm

Shade Variation: V2

Surface: Full Polished Slip Value: Not Exists
Thickness: 9 mm



#### **60X120 SANTIAGO IVORY FULL POLISHED RECTIFIED**

Series Name: SANTIAGO

Product Code: 600X1200SNG48PAR Product Group: Glazed Porcelain

**Description:** 60X120 SANTIAGO IVORY FULL

POLISHED RECTIFIED

**Size**: 60X120cm

Shade Variation: V2

Surface: Full Polished 
Slip Value: Not Exists
Thickness: 10 mm



#### **60X60 SANTIAGO GREY FULL POLISH RECTIFIED**

Series Name: SANTIAGO

Product Code: 600X600SNG03PAR
Product Group: Glazed Porcelain

**Description:** 60X60 SANTIAGO GREY FULL

POLISH RECTIFIED

**Size:** 60X60cm

Shade Variation: V2

Surface: Full Polished Slip Value: Not Exists
Thickness: 9 mm



#### **60X120 SANTIAGO GREY FULL POLISHED RECTIFIED**

Series Name: SANTIAGO

Product Code: 600X1200SNG03PAR Product Group: Glazed Porcelain

**Description:** 60X120 SANTIAGO GREY FULL

POLISHED RECTIFIED

Size: 60X120cm


Shade Variation: V2

Surface: Full Polished Slip Value: Not Exists
Thickness: 10 mm



### **SALVADOR**





### 33X99 SALVADOR NOVEMBER GREY MEDALLION RECTIFIED

Series Name: SALVADOR

Product Code: 330X990SVD03NOV

Product Group: Wall W

**Description:** 33X99 SALVADOR NOVEMBER GREY MEDALLION RECTIFIED

**Size**: 33X99cm

Shade Variation: Decor Surface: Glossy @

Slip Value: Slip Value Is Not Required

Thickness: 10 mm



#### **33X99 SALVADOR BEIGE**

Series Name: SALVADOR

Product Code: 330X990SVD02REK

Product Group: Wall 00

**Description:** 33X99 SALVADOR BEIGE

**Size**: 33X99cm

Shade Variation: V2
Surface: Glossy (a)

Slip Value: Slip Value Is Not Required

Thickness: 10 mm



#### 33X99 SALVADOR GREY

Series Name: SALVADOR

Product Code: 330X990SVD03REK

Product Group: Wall W

**Description:** 33X99 SALVADOR GREY

Size: 33X99cm Surface: Glossy ©

Slip Value: Slip Value Is Not Required

Thickness: 10 mm



#### **33X99 SALVADOR SIMBA GREY**

Series Name: SALVADOR
Product Code: 330X990SVS03REK

Product Group: Wall W

**Description:** 33X99 SALVADOR SIMBA GREY

**Size**: 33X99cm

Shade Variation: V2

Surface: Glossy 6

Slip Value: Slip Value Is Not Required

Thickness: 10 mi



#### 33X99 SALVADOR SIMBA BEIGE

Series Name: SALVADOR
Product Code: 320X640AVA06

Product Group: Wall @

**Description:** 33X99 SALVADOR SIMBA BEIGE

Size: 33X99cm Surface: Glossy © Thickness: 10 mm



## **PADOVA**





### **60X120 PADOVA WHITE** FULL POLISH RECTIFIED

Series Name: PADOVA

**Description:** 60X120 PADOVA WHITE FULL

POLISH RECTIFIED

Size: 60X120cm

Shade Variation: V2

Surface: Full Polished 📵

Slip Value: Slip Value Is Not Required

Thickness: 10 mm



### **60X120 PADOVA TAUPE** FULL POLISH RECTIFIED


Series Name: PADOVA

**Description:** 60X120 PADOVA TAUPE FULL

POLISH RECTIFIED 60X120cm

Surface: Full Polished (1)

Thickness: 10 mm



### 60X120 PADOVA IVORY FULL POLISH RECTIFIED

Series Name: PADOVA

Product Code: 600X1200PDV48PAR

Product Group: Glazed Porcelain 
Description: 60X120 PADOVA IVORY FULL

POLISH RECTIFIED

Size: 60X120cm

Surface: Full Polished ®

Slip Value: Slip Value Is Not Required

Thickness: 10 mm



## NEPAL





#### **33X33 NEPAL GREY MOSAIC**

Series Name: NEPAL

330X330NPL03MOS Product Code: Product Group: Glazed Porcelain 33X33 NEPAL GREY MOSAIC Description:

33X33cm Size: Shade Variation: Mosaic Surface: Matt M

Slip Value: Slip Value Is Not Required

Thickness: 9 mm



#### **30X60 NEPAL CREAM**

Series Name: NEPAL

300X600NPL55 Product Code: **Product Group:** Glazed Porcelain 💿

30X60 NEPAL CREAM Description:

Size: 30X60cm Shade Variation: V2

Slip Value:

Matt M Surface: Not Exists Thickness: 10 mm



#### **30X60 NEPAL GREY**

Series Name: NEPAL

300X600NPL55 Product Code: Product Group: Glazed Porcelain 🚱 30X60 NEPAL GREY Description:

Size: 30X60cm

Shade Variation: V2 Matt M Surface:

Slip Value: Not Exists Thickness: 10 mm



#### **45X45 NEPAL CREAM**

Series Name: **NEPAL** 

450X450NPL55 Product Code: Product Group: Glazed Porcelain 💿 45X45 NEPAL CREAM Description:

Size: 45X45cm Shade Variation: V2 Matt M Surface: Slip Value: **Not Exists** Thickness: 8 mm



#### **60X60 NEPAL GREY**

Series Name: NEPAL

Product Code: 600X600NLP03 Product Group: Glazed Porcelain 💿 60X60 NEPAL GREY Description:

Size: 60X60cm

Shade Variation: V2 Matt M Surface: Slip Value: Not Exists Thickness: 9 mm



## **PADOVA**





#### **15X60 MISSISIPI OAK**

Series Name: MISSISIPI
Product Code: 150X600MSP74
Product Group: Floor

**Description:** 15X60 MISSISIPI OAK **Size:** 15X60cm

Size: 15X60cm Surface: Matt № Thickness: 8 mm



#### **15X60 MISSISIPI NATURAL**

Series Name: MISSISIPI
Product Code: 150X600MSP79
Product Group: Floor

**Description:** 15X60 MISSISIPI NATURAL

Size: 15X60cm
Surface: Matt M
Thickness: 8 mm



#### **15X60 MISSISIPI GREY**

Series Name: MISSISIPI
Product Code: 150X600MSP03
Product Group: Floor 6

**Description:** 15X60 MISSISIPI GREY

Size: 15X60cm
Surface: Matt M
Thickness: 8 mm



## **GREYPORT**





### 60X120 GREYPORT GREY FULL POLISH RECTIFIED

Series Name: GREYPORT

Product Code: 600X1200GYP03PAR Product Group: 6lazed Porcelain 6

**Description:** 60X120 GREYPORT GREY FULL POLISH RECTIFIED

**Size**: 60X120cm

Shade Variation: V3

Surface: Full Polished 📵

Slip Value: Slip Value Is Not Required

Thickness: 10 mm



## GREENPORT





#### **10X11,6 GREENPORT GREEN HEXAGON MESH**

Series Name: Product Code: Product Group: Description:

Size: Surface: **GREENPORT** 

100X116GRP05HEX Glazed Porcelain @ 10X11,6 GREENPORT GREEN HEXAGON MESH

10X11,6cm Glossy 6

Series Name:

Product Code: Description:

**GREENPORT** 600X1200GRP05PAR Product Group: Glazed Porcelain @

60X120cm Shade Variation: V2

Full Polished Surface: Slip Value: **Not Exists** Thickness: 10 mm



#### **60X120 GREENPORT GREEN FULL POLISH RECTIFIED**

60X120 GREENPORT GREEN

FULL POLISH RECTIFIED

Size: 33X33cm Shade Variation: Mosaic Full Polished @ Surface:

Series Name:

Description:

Product Code:

Product Group:

Slip Value: Slip Value Is Not Required

33X33 GREENPORT GREEN FULL POLISH

**GLOSSY DIAMOND MOSAIC** 

**GREENPORT** 

330X330GRP05DIA

Glazed Porcelain @

FULL POLISH GLOSSY

DIAMOND MOSAIC

33X33 GREENPORT GREEN

Thickness: 8 mm



# RIII RoyalMidWest — Ceramic Tile and Stones —

### CALACATTA





#### **25X40 CALACATTA WHITE**

Series Name: CALACATTA 250X400CLC01 Product Code:

Product Group: Wall W

Description: 25X40 CALACATTA WHITE

Size: 25X40cm

Shade Variation: V2

Surface: Glossy

Slip Value: Slip Value Is Not Required

Thickness: 8 mm



#### **33X33 CALACATTA WHITE**

Series Name: CALACATTA Product Code: 330X330CLC69 Product Group: 330X330CLC69

Product Group: Glazed Porcelain 33X33 CALACATTA WHITE Description:

Size: 33X33cm

Shade Variation: V2 Matt M Surface: Slip Value: **Not Exists** Thickness: 10 mm



#### 33X33 CALACATTA WHITE MAT MOSAIC

Series Name: CALACATTA

Product Code: 330X330CLC69MOS Product Group: Glazed Porcelain @ Description: 633X33 CALACATTA WHITE MAT MOSAIC

Size: 33X33cm Shade Variation: Mosaic Surface: Matt M

Slip Value: Slip Value Is Not Required

Thickness: 9 mm



#### 33X99 CALACATTA WHITE RECTIFIED

Series Name: CALACATTA Product Code: 600X600TBT03 Product Group: Glazed Porcelain 💿 Description: 33X99 CALACATTA WHITE

**RECTIFIED** 33X99cm

Shade Variation: V2 Surface: Glossy 6

Size:

Slip Value: Slip Value Is Not Required

Thickness: 10 mm

### CALACATTA



#### **30X60 CALACATTA WHITE**

Series Name: CALACATTA
Product Code: 300X600CLC01
Product Group: Glazed Porcelain ©
Description: 30X60 CALACATTA WHITE
Size: 30X60cm

Shade Variation: V2
Surface: Matt M
Slip Value: Not Exists
Thickness: 10 mm



#### **45X45 CALACATTA MATTE WHITE**

Series Name: CALACATTA
Product Code: 450X450CCT51
Product Group: Floor

**Description:** 45X45 CALACATTA MATTE

WHITE

Size: 45X45cm
Shade Variation: V2
Surface: Matt M
Slip Value: Not Exists
Thickness: 8 mm



### 60X60 CALACATTA WHITE FULL POLISHED RECTIFIED

Series Name: CALACATTA

Product Code: 600X600CLC01PAR

Product Group: Glazed Porcelain ©

Description: 60X60 CALACATTA WHITE

FULL POLISHED RECTIFIED

**Size:** 60X60cm

Shade Variation: V2

Surface: Full Polished 
Slip Value: Not Exists
Thickness: 9 mm



### 80X80 CALACATTA WHITE FULL POLISHED RECTIFIED

Series Name: CALACATTA

Product Code: 800X800CLC01PAR

Product Group: Glazed Porcelain 
Description: 80X80 CALACATTA WHITE
FULL POLISHED RECTIFIED

Size: 80X80cm

Shade Variation: V2

Surface: Full Polished Slip Value: Not Exists
Thickness: 10 mm



#### **60X120 CALACATTA WHITE MATT RECTIFIED**

Series Name: CALACATTA

Product Code: 600X1200CLC69REK

Product Group: Glazed Porcelain 60X120 CALACATTA

WHITE MATT RECTIFIED

**Size**: 60X120cm

Shade Variation: V2
Surface: Matt W
Slip Value: Not Exists
Thickness: 10 mm



## **BLUEPORT**





#### **60X120 BLUEPORT BLUE FULL POLISH RECTIFIED**

Series Name: BLUEPORT

Product Code: 600X1200BEP04PAR

Product Group: Glazed Porcelain 600X120 BLUEPORT BLUE
FULL POLISH RECTIFIED

**Size:** 60X120cm

Shade Variation: V2

Surface: Full Polished Slip Value: Not Exists
Thickness: 10 mm



### 33x33 BLUEPORT BLUE FULL POLISHED DIAMOND MOSAIC

Series Name: BLUEPORT
Product Code: 330X330BEP04DIA
Product Group: Glazed Porcelain ©
Description: 33x33 BLUEPORT BLUE FULL

POLISHED DIAMOND MOSAIC

Size: 33X33cm
Shade Variation: Mosaic
Surface: Full Polished ®

Slip Value: Not Exists
Thickness: 10 mm





Slipperiness of the floor tiles vary according to the floor characteristics. Nonslip value is expressed with R.

The tiles with nonslip value between R9 and R13 should be selected according to the use feature of the location.

#### (STANDARD DIN 51130)

PLACE OF USE	NONSLIP VALUE	
Vegetable oil production site	R 13	
Oil and solid oil production facility	R 12	
Milk industry	R 12	
Bakery, patisserie and flour products production site	R 11	
Slaughterhouses	R 13	
Meat integrated plants	R 13	
Chicken products processing sites	R 12	
Fishery processing sites	R 13	
Vegetable processing sites	R 13	
Beverage warehouse	R 10	
Beverage filling facility	R 13	
Diner, restaurants, mess halls	R 11	
Big kitchen (restaurant, hotel, factory)	R 12	
Meat and meat products selling area	R 12	
Laundry	R 11	
Concrete and stone production warehouses	R 11	
Automobile repair shops	R 12	
Automobile washing areas	R 11	
Engine oil and grease oil warehouses	R 12	
Treatment plants	R 12	
Fire station	R 12	
Entrance halls	R 9	
Cafeteria, canteen	R 9	
Drugstore, hairdresser	R 9	
Banks	R 9	
Schools (dry areas)	R 9	

WARNING: Products with higher than R9 nonslip value (R 10- R11- R 12) are exterior products which

been produced for use in wet areas. For example; such as poolside. They should never be used in interior locations.

You can get detailed information at our Quality Control department.



# USEFUL INFORMATION AND WARNINGS ABOUT USEFUL INFORMATION

Dear Customers of RoyalMidWest,

The places we reside intrinsically have got some lines that express ourselves. Your decision to use ceramic coating products in your living areas will also prove to be an economic decision given the esthetical, hygienic, highly-resistant features rendering these products an equivalent life span as the building itself.

We would like to give you the following question & answers to offer you some clues on long-term and smooth use of our tile products:

#### AM I CHOOSING THE RIGHT CERAMICS?

- While choosing your product, examine the technical characteristics as well as the esthetical features.
- If you intend to lay down the product at locations with a heavy human traffic; please examine our technical features page. You will see explanations with examples.
- If the product is to be laid externally, our porcelain products should be preferred; and if floor tile is to be laid, appropriate glue and water-resistant, frost-resistant grouting material should be used.
- Wall tiles should not be coated on floors and external locations.
- You can apply the floor tiles on walls by using proper glues.

#### **HOW MUCH SHOULD I ORDER?**

- You should decide the coating type before calculating the amount of ceramics you need. Will you do diagonal coating or parallel coating? The total quantity that will be coated will not change given the total area. But there may be more losses during the cutting process depending on the type of coating and the figure of the area to be coated.
- You should decide the joint distance between the tiles. In general, 2 3 mm distance is allowed for the small size tiles, 3 mm distance for the medium-size tiles, and 3 4 mm distance for the large-sized tiles.
- We do not recommend that ceramic applications are laid without any grouting.
- The amount of ceramics to be used as skirting board should be identified.
- We recommend that you place your order with a surplus of 10% considering that you may need tiles during possible alteration and improvement works in the future. Please bear in mind that it may not be possible to find the same product in size and color in future.
- Please keep the surplus product inside its package.

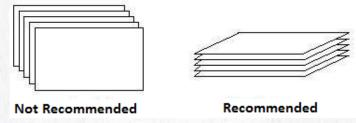
#### RECOMMENDATIONS FOR STORAGE

We recommend for the storage process that a maximum of 4 packages of the floor tiles, while a maximum of 3 packages of wall tiles should be stacked on top of one another.



During transporting the tiles palletless and freely, bind the tiles by using a rope or similar material, and fix them by using a rolled section. This will prevent the tiles from being broken by blocking their movement inside the transportation vehicle.

The direction of stacking the tiles in free position should be as arranged by the manufacturer. The tiles should be stacked vertically. The large-scale tiles, in particular, are definitely not recommended to be stacked horizontally.



It is highly important that the cardboard boxes used as packaging material in palettless storage should be protected against humidity.

#### WHAT SHOULD I DO WHEN I RECEIVE MY ORDER?

- Control your order personally.
- Confirm that the boxes are not opened.
- Be sure to read the usage instructions on the boxes.
- Be sure that the color and caliber codes on the packages are the same. Do not cover products with different codes on the same place. There may be differences in the hues of the products manufactured on different dates. The caliber defines the range of the size of the products. It is important that the same codes and calibers are laid down on the same areas.
- After receiving the products, place down the products taken from different boxes from different pallets. Decision on whether a feedback should be filed about the products should be given at this point. Any feedback about the installed products will not be accepted.

#### WHAT SHOULD I CARE DURING INSTALLATION?

- The area the installation will take place should be illuminated sufficiently.
- The surface the installation will be made should be clear.
- The ground the installation will take place should be smooth.
- The ground should be saturated with water at least 24 hours in advance.
- Before starting the application especially in dry and hot weather conditions, the tiles should be dampened in order to prevent sudden humidity losses in the adhesive mortar.
- Care should be shown in the application to have the ( ) arrow or the logotype on the back of the tiles in the same direction.
- Ceramic tiles should be laid down under all conditions as jointed with a joint space of at least 1-2 mm by using tile spacer depending on the size and usage purpose of the ceramic tiles. This is because there may be changes in the size and volume of the tiles due to difference in temperature. In order for the ceramic tiles to survive these changes in their volume without any damage (swelling and break in glaze) in their form, there should be an agreeable distance (joint space) between the tiles. Besides, the ceramic tiles should be definitely laid down in a jointed fashion to prevent any deformation due to structural mobility and live loads.



- The application should be carried out by using a paste and joint sealant in compliance with EN 12004 as will be selected in consideration with the relevant location, surface and function. Jointing material should be cleaned immediately after the completion of the application in line with the instructions of the manufacturer.
- The usage instructions on the package should be complied with during the preparation of the adhesive mortar.
- Joint grooves should be filled with joint sealant at the earliest after 24 hours after.
- During the preparation of the sealant mortar, the use instructions on the package should be obeyed.
- Our anti-slip products are only for outdoor use and therefore should be applied to areas such as wet floors and poolside. Never install these products to indoor areas.
- Since our glazed ceramic tile and kerajet products (DigiTile / DigiPrint) are highly resilient products, they should be cut with wet ceramic cutting machines not with normal ceramic cutting machines.

#### I HIRED A CONSTRUCTOR TO DO MY TILE WORK; WHAT SHOULD I CARE?

- The tiles need to spread to the surface in a regular and harmonic way. Joint spaces should be equal.
- There should not be bows and curves on the finished surface.
- There should not be difference in the level like a ladder step.
- There should be no broken parts, cracks and dislocated parts.
- There should be no cracks and dislocated parts on the joints.

#### WHAT SHOULD I CARE DURING THE USE AND MAINTENANCE?

- Abrasive cleaning materials (such as metal wire brush) should not be used on products with polished surfaces.
- RoyalMidWest recommends the use of low VOC (volatile organic compound), neutral PH, non-hazardous, and non-polluting products for cleaning and maintenance.
- Epoxy-based sealing compounds are resistant to acids and alkalis.
- Take care not to drop heavy and hard objects on ceramic surfaces.
- Decorative ceramics have a more fragile structure than other ceramics because they are produced for decorative purposes. Therefore, both constructors and end-users should show diligence during the furnishing and use as well as the cleaning of the surfaces with gold, platinum, bronze outlook. Only water should be used as cleaning material; abrasive chemical materials such as acid, alkali, mechanical cleaning powders (household bleach, cleaners with ammoniac, hydrochloric acid, etc.), and similar other chemicals should be absolutely avoided. Cleaning the surfaces with coarse cleaning equipment (wire, coarse side of the scouring sponge, etc.) is not recommended. Car should be shown to avoid the contact of materials such as high-level alcohol, naphtha, thinner and acetone with the products. The products should be cleaned and dried with a soft fabric and soapy water.

#### WHAT IS RANDOM PRINT TECHNOLOGY?t

The prints of some of our products may vary from one tile to another. We know very well that nothing in the nature is identically the same with something else. The purpose of this print technology is to imitate nature and thus create a visual beauty. These products have been produced with random print technology.



#### WHAT IS THE COLOR / TONE CHANGE?

#### Dear Customers;

We have the following color / shade category labels on the packages of our products showing the variation of the print colors stemming from the design of our products. The design changes in the products and the outlook of the tiles taken from a product box may vary from each other depending on the design of our products.



The difference in the shade and texture of the tiles taken from the same batch of production is so obscure that it cannot be observed by eye.



There are overtly visible differences in the texture and print designs of the tiles having similar colors.



The main colors existing in a single tile exist in other tiles too. However the strength of the colors vary significantly from each other. This design concept is generally used in rustic tiles.



There are random changes in the color and shade of the tiles from one another, hence the color of a tile may be totally different than the other. However, there is a harmony between the colors of the tiles.

This type of products will exist in the product boxes also randomly. This design concept is generally used in rustic tiles. The color and tissue variation may be checked in our premises. This as a parameter can be formulated in some products during the product development phase as per the design and requests of the market.

#### Label example:





#### WHAT IS THE SHADE/TONE AT THE BOX LABELS?

We use the following color/tone classification system which we have designated as color/tone on the product boxes for the purpose of offering our customers products in separate batches without any risk of mistaking the tone changes in our products during their production. Upon your purchase, please try to confirm that the color/tone classifications on your product labels are identical.

#### **COLOR / TONE CLASSIFICATIONS**

	The lightest	Light	Normal	Dark	The Darkest
New Code	-2	\-1	0	+1	+2

For further information, please visit our internet page. www.royalmidwest.com

#### WHAT DOES THE CALIBER STAND FOR ON THE BOX LABELS?

The size of the ceramics coming out of the oven at the same time is never the same due to the variability of the operating conditions (oven temperatures, press pressures, etc.) and raw materials used in the ceramic industry. Hence, we do the caliber process at our automatic machines before offering our products to our customers. The product laid down in a project should certainly be taken from the boxes carrying the same caliber information on their labels. Where an obligation arises for using products from different calibers, care should be taken not to use them in the same locations.

#### WHAT IS THE BATCH ON THE BOX LABELS?

There may be tangible differences in the color/tone of the products between the production batches as per the production conditions. The batch information on the box label of the product should be checked during the laying down of the products; the tiles from different production batches should be used in the same location.

**BEST REGARDS** 

RoyalMidWest Ceramic Tile and Stones

## NATURAL STONES (TERRAZO)

RoyalMidWest terrazzo, made entirely from natural materials, is produced with lines that reflect nature itself. It brings timeless elegance to the spaces it is used in, creating a unique architectural composition.

Terrazzo is a unique material that brings elegance and sophistication to every space it is used. Its story began with the use of cement mortar in the 12th century BC. We continue this legacy of the past by combining it with modern design and producing high quality products.

#### SLAB


Our terrazzo slabs, which can be produced in sizes up to 300x150 cmand in thicknesses of 2 or 3 cm, can be customized to fit the needs of anyproject. We also of fer the option to produce smaller sizes if necessary. By adding palladiana marble pieces, met a lmot i fs, and glass shards, our slabs can be personalized to provide a unique touch to any architectural design. Our terrazzo slabs are also suitable for marble processing technology and can be processed with any type of machinery and equipment.





#### **COVERING**

Placco terrazzo products can be used as flooring, wall cladding, and stair treads. Depending on the selected thickness and surface treatment, they are suitable for use in areas with high pedestrian traffic, raised flooring systems, and both indoor and outdoor spaces. Our terrazzo products come in various sizes such as 120x120, 90x90, and 120x60 with a thickness of 2 3 4 cm, and 60x60 and 30x60 with a thickness of 1 1.2 2 3 4 cm, making them perfect for use as flooring in different shapes such as triangles, hexagons, or other geometric shapes.







#### **FURNITURE**

Tables and coffee tables with a unique style, featuring Terrazzo's original touch, stand out with their durable structure. Terrazzo tables and coffee tables, which can be produced with customized side finish details and geometric shape options, are suitable for food contact and are shipped impregnated to prevent surface damage.





### **MOSAIC AND PROFILE**


With Terrazzo, it is possible to make unlimited choice of mesh mosaics, skirting boards, profiles in variousshapes and sections to be used as a complementary product inprojects and designs.





### **SPECIAL PRODUCTS**

Special projects require special designs. Placco creates terrazzo designs in different motifs, colors, and patterns using palladiana marble pieces, glass and mirror fragments, and metals for your project's unique design.





### **OBJECT**

Terrazzo objects that will add legance to your living space.





## **MILETOS**



**ARGENTO** 



**CAPPADOCIA** 



**DENALI** 



**FONDI** 



**LAGUNA** 



**MOHER** 



**NAMIB** 



**SERENGETI** 



**SIERRA** 



**SOCOTRA** 



**VICTORIA** 



## **SARDES**



## **SARDES**



SYMI



**TATRA** 



**TEKAPO** 



**TITANIC** 



**TREVI** 



**TROYA** 



**YOSEMITE** 




ZION



## **PERGAMON**




**AZUR** 



**BAIKAL** 



**FAROE** 



**FIRUZEH** 



**GALAXY** 



**MADISON** 



**MANU** 



**MARSHA** 



**MERLOT** 



**PETRA** 




**PINETA** 



## **EPHESUS**



**AZUR** 



**AZUR** 



**AZUR** 



**AZUR** 



## ZEUGMA



**ANTIQUE LEGACY** 



**BLUSH BREEZE** 




**COSMIC SHINE** 



**OCEAN MIST** 



**OLIVE CHAIN** 



**SCARPA** 



**SWEET CRUSH** 



#### PLACCO SLABS TECHNICAL SPECIFICATIONS

Placco slabs and tiles are produced by mixing marble, granite, glass pieces and different aggregate types (in various combinations) with cement. Placco products are cement based products and they are developed after manyesearch and trials. It has supeor properties (high compressive strength, high flexural strength, low water absorption, etc.) compared to other cement-based terrazzo products.

#### **General Features**

- Placco products have unlimited color and design options which do not exist in natural stonessuch as marble, graniteetc.
- Since Placco products have higher strength compared withother cement-based terrazzo, they can be produced thinner.
- They can be used for both indoor and outdoor applications.
- Since it is an alkaline product, Itas an anti-bacterial characteristic.
- Placco products can be polished, brushed, honed or sandblasted.
- The slip resistance of the product varies according to the surfaceatment.
- Since Placco products are mixtures containing natural aggregates (marble, granite, basalt, etc.), color differences may occur between products over time.

### **Technical Specifications**

TECHNICAL SPECIFICATIONS*	TS EN13748-1	PLACCO	
Compressive Strength	N/mm <sup>2</sup> (MPa) >30	N/mm² (MPa) >90 (min)	
Water Absorption	<8%	<3% (max)	
Bending Strength	N/mm² (MPa) >5	N/mm <sup>2</sup> (MPa)> 12 (min)	
Abrasion	<30cm <sup>3</sup> /50cm <sup>3</sup>	<17cm <sup>3</sup> /50cm <sup>3</sup> (min.)	
Density	Maria de la companya	2.4 g/mm³	
Fire Resistance	A1	A1	
Freeze Resistance		- 2/B-3D	

<sup>\*</sup> The technical specifications are given above and those may vary insignificantly according to the type of aggregate and powder used.



#### **Storage and Transportation**

- The products should be handled carefully without being shaken, possible shaking may crack or even break the product.
- In order to prevent the products from moving freely and colliding with each other during transportation, they should be fixed before transportation.
- Carrying and storing products on top of each other horizontally should be avoided.
   Products should be transported and stocked vertically, side by side. Otherwise, the products are more likely tocrack and break.
- Stock the products indoor, protect them from moisture and store products in their original packaging to protect them from adverse conditions.
- Products will be delivered with identity cards containing material and company information.

#### Installation

- The installation area should be a clean, dry and well leveled surface.
- For floor application on screed, it is recommended to use flexible C2 TE S1 class cement-based adhesive.
- For application on concrete with mortar, the product placed on the mortar should be lightly tapped with a hand or a rubber mallet to ensure that the mortar touches everywhere equally and there is no gap.
- It is recommended to use white adhesive if the terrazzo to be appli is light colored, and black adhesive if dark colored.
- To increase the adhesion of the product after installation, it is recommended to lay with the double spreading technique.
- It is recommended to use cementbased flexible joint filler for the joints 48burs after the application in adhesive applications and 45 days after the application in mortar applications.

### Maintenance and Cleaning

- It is recommended to usepH neutral products for surface cleaning. Most of the cleaning materials used for cleaning marble and natural stone surfaces are suitable for use.
- Liquids such as tea and coffee spilled on terrazzo slabs should be cleaned immediately, as in materials such as marble and natural stone. Otherwise, the stain on the surface may be permanent.
- It is generally appropriate to use soapy water to clean the products. In addition, while cleaning the surface, do not use hard materials which may damage the surface.
- Do not use materials that may damage the texture and color of the surface such as bleach, salt sprit, acid in the cleaning and maintenance of the products.
- You can consult us about the suitability of the cleaning product you want to use.